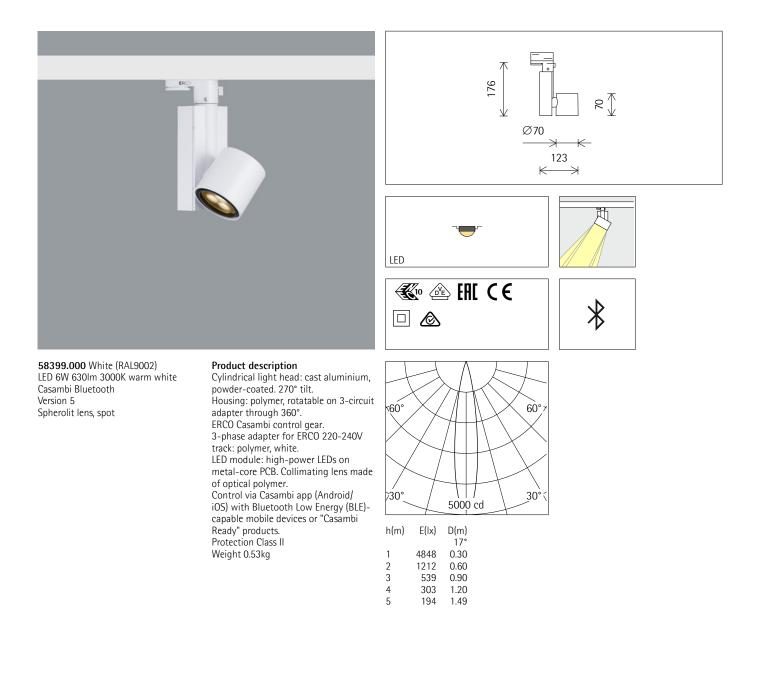
ERCO

Optec Spotlight



Technical data

Luminous flux of the luminaire	551lm
Connected load	8.6W
Luminaire efficacy	64lm/W
Colour deviation	1.5 SDCM
Colour rendition index	CRI 92
Lumen maintenance (LED manufacturer	L90/B10 ≤50000h
specifications)	L90 ≤100000h
LED failure rate	0.1% ≤50000h
Dimming range	0.1%-100%
Dimming method	CCR
LMF	E
Energy efficiency class	EEI A+
Standby power per control gear	0.4W
Luminaires per circuit breaker B16	260



DALI controllable via accessory DALI Casambi Gateway for controlling Casambi Bluetooth via DALI.



Mounting ERCO 3-circuit track Hi-trac 3-circuit track 1-circuit singlet

For your regional contact in the ERCO Sales network click here www.erco.com/contact Technical Region: 220-240V 50/60Hz We reserve the right to make technical and design changes. Edition: 19.10.2020 Current version under www.erco.com/58399.000

© ERCO GmbH 2021



Optec Spotlight

Planning data

Cleaning (a) Ambient conditions LMF RSMF	1 P 0.96 0.99	C 0.94 0.97	N 0.90 0.95	D 0.86 0.92	2 P 0.93 0.98	C 0.91 0.97	N 0.86 0.95	D 0.81 0.92	3 P 0.92 0.98	C 0.90 0.97	N 0.84 0.95	D 0.79 0.92
Hours of operation (h) LLMF LSF	1000 1.00 1	5000 0.99 1	10000 0.98 1	20000 0.96 1	30000 0.94 1	40000 0.92 1	50000 0.90 1					
MF LMFxRSMFxLLM MF Maintenance Fa LMF Luminaire Maint RSMF Room Surface N LLMF Lamp Lumens M LSF Lamp Survival Fa P Room pure	ctor tenance Iaintena laintena	nce Fac										

Room pure

P C N D Room clean

Room normal

Room dirty

Technical data in accordance with international norms and standards

IEC 60598	Luminaires – Part 1+2: general requirements, specific
	requirements and tests
IEC 62031	LED modules for general lighting – safety requirements
IEC 62471	Photobiological safety of lamps and lamp systems
EN13032-4	Light and lighting - measurement and representation of
	photometric data
CIE 13	Method of measuring and specifying colour rendering properties of light sources
	properties of right sources

All technical data is subject to industrially standard tolerances. Also see www.erco.com/erco-led



Optec Spotlight

Accessories

70852.000

70853.000

70978.000

Spherolit lens wide flood

made of optical polymer. Replacement without tools.

Spherolit lens extra wide flood

made of optical polymer.

Replacement without tools.

Spherolit lens flood

made of optical polymer.

Replacement without tools.

70851.000 Spherolit lens spot made of optical polymer. Replacement without tools.





74389.000

74396.000

Snoot

Black

Polymer.

Snoot

Polymer.






70854.000 Spherolit lens oval flood made of optical polymer.

Replacement without tools.

70855.000 Spherolit lens wallwash made of optical polymer. Replacement without tools.





78035.000 Cross-baffle Aluminium, coated black, polymer outer. White

78039.000 Cross-baffle Aluminium, coated black, polymer outer. Black

79853.000 Honeycomb anti-glare screen Black





Optec Spotlight

Accessories

BOO


55248.000

ERCO Casambi motion detector with light sensor for ERCO 220-240V track. Setup via Casambi app (Android/iOS) with Bluetooth Low Energy (BLE)capable mobile devices. Use for daylight-dependent light control with or without motion detector. Detection range of infrared (PIR) sensor 100°/ 5m. At 3m room height, this is a circle with diameter of approx. 7m. 3-phase adapter for ERCO 220-240V track: plastic, white. Available from 3rd quarter 2020 White Weight 0.18kg **€** ⊡



55249.000

ERCO Casambi motion detector with light sensor for ERCO 220-240V track. Setup via Casambi app (Android/iOS) with Bluetooth Low Energy (BLE)capable mobile devices. Use for daylight-dependent light control with or without motion detector. Detection range of infrared (PIR) sensor 100°/ 5m. At 3m room height, this is a circle with diameter of approx. 7m. 3-phase adapter for ERCO 220-240V track: polymer, black. Available from 3rd quarter 2020 Black Weight 0.18kg



55251.000

DALI Casambi Gateway Enables DALI systems to be connected to luminaires, sensors and control units with Casambi Bluetooth. The gateway can only be operated in Evolution networks. Power is supplied exclusively via the DALI bus. Connection via two lines which must be designed for mains voltage. The gateway requires no DALI addresses, the devices appear as non-configured devices in the DALI system. Addressing/commissioning is performed via the DALI control. It can individually control 64 devices, and via the broadcast command up to 249 devices.